
# BOUNCE



The Bounce is used to play the ball in order to keep possession without fouling. When in possession it is possible to take a maximum of 4 steps without playing the ball. After 4 steps the player has a choice between bouncing, performing a toe tap or playing the ball away. It is not permitted to bounce the ball more than once in succession.



Hold the ball with both hands. Eyes on the ball.



# KEYTEACHING POINTS To Coach this Skill use the IDEA method Introduce the skill Image: I



Spread the fingers behind the ball. Extend the arm, pushing the ball to the ground.

Extend both arms towards the ball as it returns. Spread the fingers and cushion the ball into the hands.

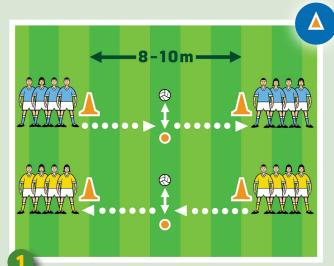
### LOOK OUT FOR THESE COMMON ERRORS

- Bouncing the ball with two hands
- Bouncing the ball too softly or too hard
- Attempting to catch the ball with one hand



Hold the ball securely and bring it into the body.

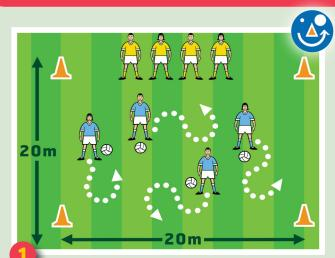
# **BOUNCE PRACTISE THE TECHNIQUE**



### BOUNCE AND MOVE

Divide the players into groups. Player in possession moves forward, bounces the ball and catches before passing to the next player.

## **BOUNCE DEVELOP THE SKILL**



### **BOUNCE KING**

Players into two teams. Team in possession move around the grid bouncing the ball. Opponents attempt to dispossess.

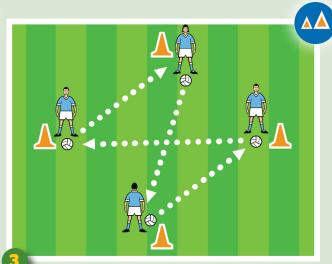


Player bounces the ball while slaloming through the

cones. Use left and right hands alternately.

**SLALOM BOUNCE** 

Players transfer the balls from one grid to another bouncing the ball on the way.



**BOUNCE AND TURN** Players bounce the ball as they turn around each of the cones randomly.

### VARIATIONS

The STEP method is a simple way to vary any activity, game or drill.



- **S** vary the size of the playing area. Increasing the size can reduce the difficulty, decreasing the size can increase the intensity
- **7** alter the task that players are expected to perform. Change the skill, add in additional skills or movements or alter the rules
- **E** alter the equipment use a bigger or smaller football, or playing against a wall may increase or decrease the challenge
- increase or decrease the number of players to vary the challenge, or introduce opposition, from token opposition to partial opposition to full opposition.

